

Description

IRE is a range of insulated in-line centrifugal duct fans. They provide high pressure with low sound level. The IRE fans have good sound and fire insulation qualities provided by a 50mm pad of mineral wool. The high quality ball bearing mounted external rotor motors are maintenance free. They can be speed controlled from 0-100% by voltage variation. All motors are protected by approved thermo contacts. All 3-phase motors have ready fitted thermo contact leads for alarm functions etc. The fans have a strong galvanized steel housing incorporating a swing out design of the fan motor and impeller for easy cleaning and inspection.



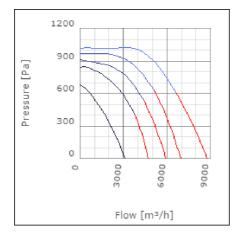
Technical data

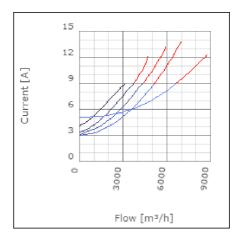
Parameter	Value	Unit
Voltage	400	V
Phase	3	~
Frequency	50	Hz
Power	3.21	kW
Current	8.9	Α
R.p.m.	1390	r/m
Max. temperature of transported air	55	°C
Max. temperature of transported air when speed-controlled	55	°C
Sound pressure level at 3 m	56	dB(A)
Length	1068	mm
Width	952	mm
Height	705	mm
Weight	96	kg
Enclosure class, motor	44	IP
Insulation class, motor	F	
Duct connection	800x500	
	mm	

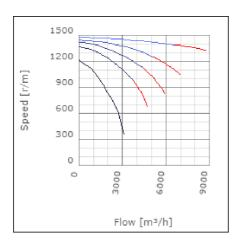
www.ostberg.com Page 1/4

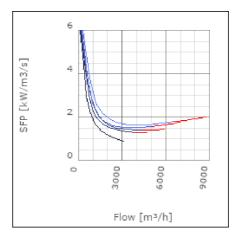


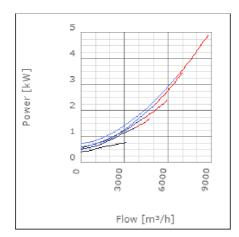
Diagrams

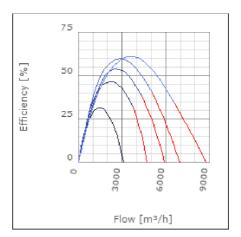








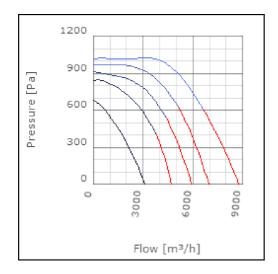


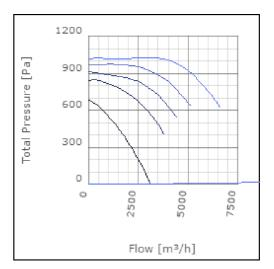


www.ostberg.com Page 2/4



Sound





	Tot	63	125	250	500	1k	2k	4k	8k
Inlet	-	-	-	-	-	-	-	-	-
Outlet	-	-	-	-	-	-	-	-	-
Surrounding	-	-	-	-	-	-	-	-	-
Surrounding	-	-	-	-	-	-	-	-	-
120									
80									

Parameter

Distance: 3.000

Propagation type: Hemi-spherical

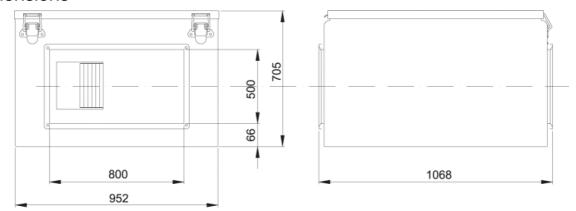
Equivalent absorption 20.00

area:

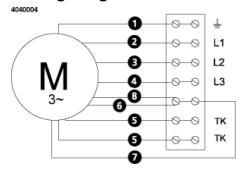
www.ostberg.com Page 3/4



Dimensions



Wiring diagram



- M = Fan Motor
- M1) = Fan Motor
- M2 = Fan Motor
- M3 = Rotor Motor
- 1 = Yellow/Green
- 2 = Black
- E = Blue
- = Brown
- = White (TW)
- 6 = Orange
- 7 = Grey
- 8 = Red
- 9 = Green
- 10= Violet

Accessories

VRDT 11 VRTT 11

Electrical accessories

FLR 800x500 DS 800x500 LDR 800x500

www.ostberg.com Page 4/4